

HOPSCOTCH CLASSIC, 36X28 408.124.v48 GL

In addition to our Terms and Conditions (the "Terms"), please be aware of the following:

Art Form Architecture, LLC ("Artform") requires that our Drawings be built substantially as designed. Artform will not be obligated by or liable for use of this design with markups as part of any builder agreement. While we attempt to accommodate where possible and reasonable, and where the changes do not denigrate our design, any and all changes to Drawings must be approved in writing by Artform. It is recommended that you have your Drawing updated by Artform prior to attaching any Drawing to any builder agreement. Artform shall not be responsible for the misuse of or unauthorized alterations to any of its Drawings.



Width	60.00 FT	
wiatn	00.00	

Depth 31.50 FT

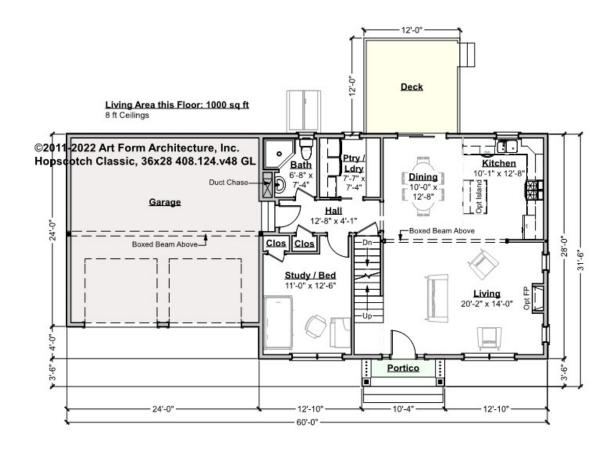
Height 25.75 FT

LIVING AREA	2268 ^{FT}	BEDROOMS	5	BATHROOMS	3
Main	1958 ^{FT}	Main	4	Main	3
Future	310 ^{FT}	Future	1	Future	0
2 nd Unit	0 FT	2 nd Unit	0	2 nd Unit	0



HOPSCOTCH CLASSIC, 36X28 - 1ST FLOOR 408.124.v48 GL

Some features shown are optional. Your Purchase & Sale Agreement governs, whether items are labeled "optional" in this document or not.



CLG HT SHOWN 8'-0" CLG HT POSSIBLE 9'-0"

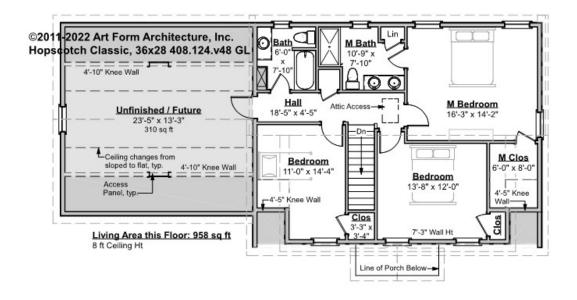
* Major Change Fee, see website plan page for cost

F1 LIVING AREA	1000 ^{FT}	F1 BEDROOMS	1	F1 BATHROOMS	1
Main	1000.00 FT	Main	1.00	Main	1.00
Future	FT	Future		Future	
2 nd Unit	FT	2 nd Unit		2 nd Unit	



HOPSCOTCH CLASSIC, 36X28 - 2ND FLOOR 408.124.v48 GL

Some features shown are optional. Your Purchase & Sale Agreement governs, whether items are labeled "optional" in this document or not.



CLG HT SHOWN 8'-0" CLG HT POSSIBLE 9'-0"

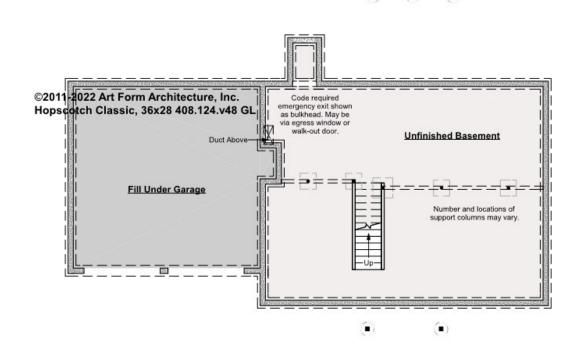
* Major Change Fee, see website plan page for cost

F1 LIVING AREA	1268 ^{FT}	F1 BEDROOMS	4	F1 BATHROOMS	2
Main	958.00 ^{FT}	Main	3.00	Main	2.00
Future	310.00 FT	Future	1.00	Future	
2 nd Unit	FT	2 nd Unit		2 nd Unit	



HOPSCOTCH CLASSIC, 36X28 - BASEMENT 408.124.v48 GL

Some features shown are optional. Your Purchase & Sale Agreement governs, whether items are labeled "optional" in this document or not.



CLG HT SHOWN 7'-8" CLG HT POSSIBLE 9'-0"

* Major Change Fee, see website plan page for cost

F1 LIVING AREA	0 FT	F1 BEDROOMS	0	F1 BATHROOMS	0
Main	FT	Main		Main	
Future	FT	Future		Future	
2 nd Unit	FT	2 nd Unit		2 nd Unit	



HOPSCOTCH CLASSIC, 36X28 - FRONT ELEVATION 408.124.v48 GL





HOPSCOTCH CLASSIC, 36X28 - RIGHT ELEVATION 408.124.v48 GL






HOPSCOTCH CLASSIC, 36X28 - REAR ELEVATION 408.124.v48 GL





HOPSCOTCH CLASSIC, 36X28 - LEFT ELEVATION 408.124.v48 GL





HOPSCOTCH CLASSIC, 36X28 - REAR RENDER 408.124.v48 GL

